A Quantitative Evaluation of the Relative Status of Journal and Conference Publications in Computer Science

Lorcan Coyle, Jill Freyne, Barry Smyth, and Pádraig Cunningham

School of Computer Science and Informatics, University College Dublin, Ireland

Technical Report UCD-CSI-2008-08 October 2008

Abstract. While it is universally held by computer scientists that conference publications have a higher status in computer science than in other disciplines there is little quantitative evidence in support of this position. The importance of journal publications in academic promotion makes this a big issue since a focus on journal papers only will miss many significant papers published at conferences in computer science. In this paper we set out to quantify the relative importance of journal and conference papers in computer science. We show that computer science papers in leading conferences match the impact of papers in mid-ranking journals and surpass the impact of papers in journals in the bottom half of the ISI rankings – when impact is measured by citations in Google Scholar. We also show that there is a poor correlation between this measure of impact and conference acceptance rates. This indicates that conference publication is an *inefficient market* where venues that are equally challenging in terms of rejection rates offer quite different returns in terms of citations.

1 Introduction

How to measure the quality of academic research, and how to evaluate the performance of particular researchers, has always led to a significant degree of debate among researchers and research institutions. Many feel that performance assessment is an exercise in futility, in part because they believe that academic research cannot (or should not) be boiled down to a set of simple performance metrics, and in part because they argue that any attempt to introduce such metrics will expose the entire research enterprise to manipulation and gaming. On the other hand, many do recognise the need for some reasonable way to evaluate academic performance, and argue that even imperfect systems help to shed sufficient light on the quality issue, enough to guide funding agencies and tenure committees to make more informed decisions, for example.

One long-standing way to evaluate academic performance is by an assessment of publication output. It is best practice for academics to write-up key research contributions as a scholarly article for submission to a relevant journal or conference, and the peer-review model has stood the test of time as a way to govern the quality of accepted articles. However, the modern world of academic publication now accommodates a broad range of publication opportunities which have led to a continuum of quality, where there is a very significant gap between the lower and upper reaches of this continuum; for

example, journal papers are routinely considered to be superior than conference papers, which in turn are generally considered to be superior to papers presented at smaller workshops or local symposia. A number of techniques are routinely used for the purpose of evaluating publications and publication outlets, but most are targeted at journal publications. For example, organisations such as the Institute for Scientific Information (ISI) record and assess the number of citations that are attracted by leading journals (and some select conferences) in order to compute metrics such as the *impact factor* of a journal as a basic measure of its ability to attract citations. Less reliable indicators of publication quality are available to judge conference quality; for example the *rejection rate* of a conference is often cited as a quality indicator [1, 2], on the grounds that high rejection rates suggest a more selective review process that is capable of turning out higher quality papers. However, as always, the devil is in the details, and the details in this case can vary greatly between academic disciplines and sub-disciplines.

In this paper we examine the issue of publication quality from a computer science/engineering perspective. We will describe how common publication practices differ from those of other disciplines, in that computer science/engineering research is predominantly published in conferences rather than in journals. This presents an important challenge when it comes to evaluating computer science research output because traditional impact metrics are better suited to evaluating journal rather than conference publications. In an effort to legitimize the role of conferences papers to the wider community we present an impact measure, based on an analysis of Google Scholar citation data, that is well suited to computer science conferences. We validate this new measure with a large-scale experiment, covering 8,764 conference and journal papers, to demonstrate a strong correlation between traditional journal impact and our new citation score. The results of this study speak to the value of conferences within computer science. They highlight how leading conferences compare favorably to mid-ranking journals, surpassing the impact of journals in the bottom half of the traditional ISI ranking. In turn, we discuss a number of interesting anomalies within the computer science conference circuit, highlighting how conferences with similar rejection rates (one traditional way to evaluate conferences) can attract quite different citation levels. We also note some interesting geographical variations, particularly with respect to the ability of equivalent European and U.S. conferences to attract citations.

2 Publication Practice in Computer Science

Computer science, is a relatively new field of study — the first schools of computer science emerged as recently as the 1980's — and it can be differentiated from many disciplines in some important respects. Certainly, in recent times the pace of innovation in the field has proven to be unusually rapid and this has, in part, led to some unusual publication practices, at least by the standard of more traditional disciplines. As already stated, in computer science, conference papers are considered to be a more important form of publication than is generally the case in many other scientific disciplines. When computer scientists have some interesting or significant research results to report they prepare a

conference paper to present at the international conference for their research community, for example at IJCAI or AAAI, for researchers working in Artificial Intelligence or at COLING for researchers in computational linguistics. If the research is accepted for publication at the conference this will normally count as the 'archival' publication for that research.

In some circumstances the research might also be published in an extended form in a journal. For example the Artificial Intelligence in Medicine journal publishes extended conference papers from various related medical conferences. In the computer science field conference papers are usually submitted as *full papers* and they undergo a comprehensive peer-review evaluation, usually involving 3-5 external reviewers. As a result, the leading computer science conferences can have very high rejection rates, resulting in high quality papers that attract considerable attention (and citations) from other researchers. This is in stark contrast to the role of conferences in other disciplines, where conference papers usually take the form of *extended abstracts* that are not subject to the full rigor of peer-review, and that, as a consequence, rarely attract the same critical attention of other researchers. In these other disciplines the *only* archival publications are journal papers.

This matters because of the important role that publications play in academic promotions and other forms of research assessment. When such assessments typically span many disciplines, it is not unusual to find conference papers excluded, with only journal papers (and perhaps books and book chapters) considered as eligible. Given the preponderance of conference papers in computer science, this places computer scientists at a distinct disadvantage relative to their peers in other disciplines. The situation is exacerbated by the fact that there is often a complete lack of understanding of the other point of view on this issue. Many computer scientists feel that conferences are a timely and appropriate means of disseminating research results and some view publishing in journals as somewhat superfluous – the relatively low ISI impact factors for computer science journals are evidence of this. The tradition of publishing work in a conference venue rather than a journal is advantageous to researchers in the computer science field for many reasons. Firstly the field of computer science research tends to be fast paced and the "publish or perish" dictate holds strong. The time frame from submission to publication release for a conference is often less than half that of a similar journal allowing the latest finding to be public knowledge rapidly. A further traditional research trend in Computer Science is the sharing of findings with other researchers in the area [3]. This is facilitated firstly by the peer review model, where valued feedback is provided, through the oral presentations at conferences, and the physical co-location of experts in the field during the event. By contrast, researchers from other fields feel that if the research had any merit it would have been published in a journal and argue that the solution for computer scientists has to be to focus on journal publications as a matter of urgency.

The computer science viewpoint is greatly weakened by the obvious variability that exists among computer science conferences and by the lack of any real objective measure, comparable to journal impact, as a way to evaluate these conferences. There is certainly a lot of variability between computer science conferences. Some of the leading

conferences have rejection rates as high as 70–80%, while others reject significantly less papers than they accept. However, the rejection rate of a conference, the argument usually goes, is not an adequate measure of quality. A more objective measure of conference quality is needed, one that can be readily computed, and that approximates a measure of conference impact.

3 Methodology

Until recently, the ability to offer large-scale bibliographic database services, such as the type of citation analysis at the foundation of journal impact assessment, was limited to organisations such as ISI/Thompson Scientific, who maintained citation databases covering thousands of academic journals. This service is now available online via ISI's Web of Knowledge¹ service, which provides researchers and other interested parties with access to a wide range of bibliographic and citation analysis services. However, the coverage of the ISI's Web of Knowledge is limited. It focuses mainly on journals and, as such, excludes many of the common publications targeted by computer science researchers.

Recently the emergence of services such as CiteSeer² and Google Scholar³ have helped to address this gap by maintaining online citation databases that provide better coverage of conference proceedings as well as journals. For example, Google Scholar automatically extracts citation information from a wide range of online publications sources, from large-scale professional services such as Springer-Link to the publication lists that are maintained by individual researchers on their home pages. As a result it is now feasible to perform large-scale citation analyses by mining the Google Scholar database. In this section we describe one such study, which covers more than 8,000 articles from a wide range of conferences and journals, in an attempt to develop a measure of impact, based on Google Scholar data.

3.1 ISI Impact

By far the most popular single score used to assess the impact of research journals is the ISI journal impact factor. This is based on the seminal work on citation analysis by Garfield [4]. In a given year the ISI impact of a journal will be the average number of citations in the previous year to articles in the two preceding years. In 2008 the ISI impact factor for a journal is the average number of citations found in 2007 publications to papers from that journal published in 2005 and 2006. In our analysis we use the average of the three most recent published ISI scores, i.e. the ISI impact factors from 2005, 2006 and 2007.

Because of what the ISI Impact factor sets out to do – assigning a numeric score on the quality of scientific publications – it has inevitably drawn a lot of criticism over the years [5–8]. Some of the key criticisms are [7]:

¹ ISI's Web of Knowledge website is here: http://www.isiknowledge.com

² CiteSeer's webpage is here: http://citeseer.ist.psu.edu

³ Google Scholar's webpage is here: http://scholar.google.com/

- The impact factor correlates poorly with the citation counts for individual articles.
- There is no correction for self-citation, either at an author or journal level.
- The coverage of the database is not complete.
- The score is based on a short time window.
- Long papers with long lists of references (e.g. review papers) distort the score.

Some of the criticisms of the ISI Impact factor are addressed by Garfield in a paper published in the British Medical Journal [9]. In particular he addresses the issue that this score is based on publications in a two year time window and thus may not be appropriate for disciplines with longer research cycles and a longer citation 'half-life'. Garfield demonstrates that the ranking of medical journals based on a cumulated impact factor (cumulated over a 14 year period) correlates well with the ISI Impact as actually calculated.

In this paper we are not concerned with criticizing the ISI Impact factor, instead we wish to demonstrate that our impact factor based on Google Scholar (GS) correlates well with it. A sample of the ISI impact factors for a subset of computer science journals are presented in Table 1; this table also includes the GS impact factors for these journals, which we will return to in a later section. For now it is sufficient to note that these journals span a range of ISI impact factors with the top ranking International Journal of Computer Vision enjoying an impact of 4.37 while Artificial Intelligence for Engineering Design, Analysis and Manufacturing presents with a more modest impact of 0.27. In the period under consideration (2005 to 2007) the median ISI impact factor for computer science journals varied between 0.80 and 0.84. Given this median we divide these journals into three tiers according to their impact factors: high-ranking (A*) journals have impact factors \geq 2; medium-ranking (A) journals have impact factors \geq 0.9 but < 2; low-ranking (B) journals have impact factors < 0.9. So our A and A* categories represent journals in the top half of the ISI ranking. Computer science journals not considered in the ISI ranking (of which there are many) are not considered in the study.

3.2 Google Scholar & DBLP

Google Scholar is an attempt to bring Google-like search to bibliographic data. As such it provides a familiar Google-style search interface, allowing searchers to locate research articles based on a wide range of features, including article features (author, title etc.), publication features (type, year, name etc.), and a range of subject filters. Google Scholar responds to a query with a result-list in which each result corresponds to a particular article. For example, Figure 1 presents a portion of the results for a search for articles by Marvin Minsky. Each result includes information about the article type, the article title, the authors and publication data. Importantly, each result also contains citation data. For example, the third result, which corresponds to Minsky's famous "A Framework for Representing Knowledge" article [10], indicates that Google Scholar has found 3350 citations to this book in its database. Moreover, following this citation link will lead directly to a list of these 3350 citations.

Thus Google Scholar provides access to the necessary bibliographic data to perform a large scale citation analysis of a wide range of computer science conferences and journals

Category	Journal Name	ISI IF	GS IF
	International Journal of Computer Vision (IJCV)	4.37	27
	IEEE Trans. on Pattern Analysis and Machine Intelligence	3.9	34
A*	(PAMI)		
	Journal of the ACM (JACM)	2.73	35
	Artificial Intelligence (AI)	2.63	22
	Machine Learning (ML)	2.47	32.5
	IEEE Trans. on Knowledge and Data Engineering (TKDE)	1.93	15
	AI in Medicine (ARTMED)	1.77	12
A	Information Retrieval (IR)	1.5	9.5
A	Computational Intelligence (CI)	1.3	9
	Data and Knowledge Engineering (DKE)	1.2	8
	Decision Support Systems (DSS)	1.07	17.5
	AI Communications (AICOM)	0.57	4
В	International Journal of Pattern Recognition (IJPRAI)	0.5	4
D	Pattern Analysis Applications (PAA)	0.5	8
	Artificial Intelligence for Engineering Design, Analysis and Man-	0.27	5
	ufacturing (AIEDAM)		

Table 1. This table summarizes the impact factors of the journals included in the evaluation. The column ISI IF gives the mean 2005-2007 ISI Impact Factor and the column GS IF gives the impact factor we have calculated based on Google Scholar.

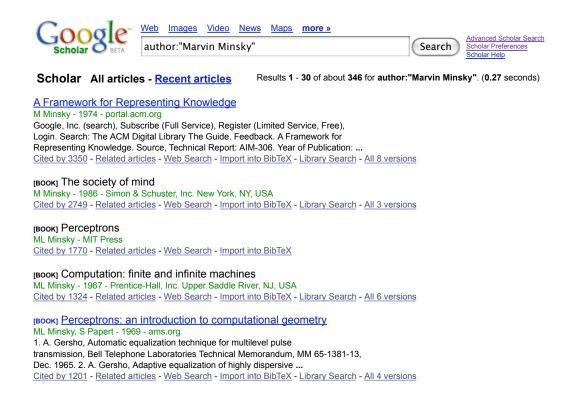


Fig. 1. The results of a Google Scholar query for documents authored by Marvin Minsky

– given an article Google Scholar will provide its citation count and full details on the other articles that cite it − all that is required is a suitable list of articles to seed the analysis. This is where a service like the Digital Bibliography & Library Project (DBLP) comes in to play [11]. DBLP is a publication database of a different type. It is a large archive of publication records, documenting the papers published in a wide range of conferences, journals, as well as some workshops and symposia. DBLP does not provide any citation data but it can be used to provide a suitable list of seed articles for analysis.





5. ICCBR 2003: Trondheim, Norway

Kevin D. Ashley, Derek G. Bridge (Eds.): Case-Based Reasoning Research and Development, 5th International Conference on Case-Based Reasoning, ICCBR 2003, Trondheim, Norway, June 23-26, 2003, Proceedings. Lecture Notes in Computer Science 2689 Springer 2003, ISBN 3-540-40433-3 Biblio Education Springer 2003, ISBN 3-540-4043-3 B

Invited Talks

· David B. Leake:

Human-Centered CBR: Integrating Case-Based Reasoning with Knowledge Construction and Extension. 1 <u>Electronic Edition (Springer LINK)</u> Bablex

Héctor Muñoz-Avila:

On the Role of the Cases in Case-Based Planning. 2-3

Electronic Edition (Springer LINK) BibTeX

· Ellen Riloff

From Manual Knowledge Engineering to Bootstrapping: Progress in Information Extraction and NLP. 4

Electronic Edition (Springer LINK) Biblick

Scientific Papers

- Kareem S. Aggour, Marc Pavese, Piero P. Bonissone, William Cheetham:
 SOFT-CBR: A Self-Optimizing Fuzzy Tool for Case-Based Reasoning. 5-19
 Electronic Edition (Springer LINK) BIBLEX
- Josep Lluís Arcos, Maarten Grachten, Ramon López de Mántaras:
 Extracting Performers' Behaviors to Annotate Cases in a CBR System for Musical Tempo Transformations. 20-34
 Electronic Edition (Springer LINK) Biblex
- Paolo Avesani, Sara Ferrari, Angelo Susi:

Case-Based Ranking for Decision Support Systems. 35-49

Fig. 2. A screenshot showing DBLP's page for ICCBR 2003. The conference's details are shown as well as a list of all of its papers. Here is listed three *invited talks* and the first three of 51 *full papers* (listed as Scientific Papers here).

3.3 A Measure of Impact Based on Google Scholar

For the purpose of our study we chose to focus on articles from conferences and journals in the areas of Artificial Intelligence and Machine Learning. The reasons are two-fold. First, both areas are very mature and active areas of research within computer science. Second, they are areas that are very familiar to the authors of this paper, which proved useful when it came to selecting appropriate seed conferences and journals, and also when it came to independently verifying the results of the study.

For this study then, we chose to focus on 15 conferences and 15 journals between the years of 2000 and 2003, inclusive; see Tables 1 and 2. These conferences and journals included first, second, and third tier venues, roughly in line with ISI's rankings. All of the listed conferences and journals were covered by DBLP and the 15 conferences provided access to 3,258 articles, while the 15 journals provided access to 5,506 articles.

Each article was extracted from the DBLP XML records⁴ and submitted in turn to Google Scholar. Using Google Scholar's advanced search options queries were constructed to return the Google scholar entry for each seed article and the necessary citation data was extracted. During this process care was taken not to overload Google Scholar with requests and the data was gathered over a time frame of a few weeks in early 2008. As mentioned Google Scholar compiles its repository from professional services and researcher maintained pages. In terms of coverage we found that Google Scholar successfully returned citation lists for 89.5% of our seed set with the missing articles being evenly distributed between the journal and conference seed paper sets. The end result is that each article successfully located using Google Scholar is associated with a total number of citations, and these basic citation counts can then be aggregated at the level of individual conferences (or conference series) and journals; effectively our GS impact measure for a conference is the average GS citation rate of the articles at the conference in question.

Conference Name	GS IF	Years Covered
AAAI	20	2000, 2002
IJCAI	17	2001, 2003
AH	17	2000, 2002
ICML	14	2000, 2001, 2002, 2003
ECCV	13.5	2000, 2002
UAI	13	2000, 2001, 2002, 2003
NIPS	12	2000, 2001, 2002, 2003
COLING	9	2000, 2002
TREC	8	2000, 2001, 2002, 2003
ECCBR	8	2000, 2002
ECML	7	2000, 2001, 2002, 2003
ECAI	7	2000, 2002
ICCBR	6	2001, 2003
GECCO	5	2000, 2002, 2003
ICANN	3	2001, 2002, 2003

Table 2. The overall Google Scholar Impact Factor and years covered (this refers to the years each conference was held) for each conference proceedings published during the years 2000-2003

Table 1 shows both the ISI impact factors and our Google Scholar impact factors for the 15 test journals for which we had reliable impact factors available from ISI. A key question concerns the correlation between the ISI impact and Google Scholar impact. If there is not a strong correlation between these impact factors then we cannot be confident

⁴ The DBLP XML records are available here: http://dblp.uni-trier.de/xml/

that the Google Scholar impact measure is capturing the essence of ISI impact. These ISI and Google Scholar impact factors are plotted in Figure 3 and it should be clear from the figure that the two impact factors are well correlated. The Pearson correlation coefficient between the ISI and Google Scholar impact factors is 0.86. It is also worth considering an alternative correlation statistic, especially given that we are interested in ranking publications based on these impact factors. When ranking is the primary objective Spearman rank correlation may be a more relevant statistic. It turns out that there is a rank correlation of 0.88, between ISI and Google Scholar impact factors, for all journals included in the study.

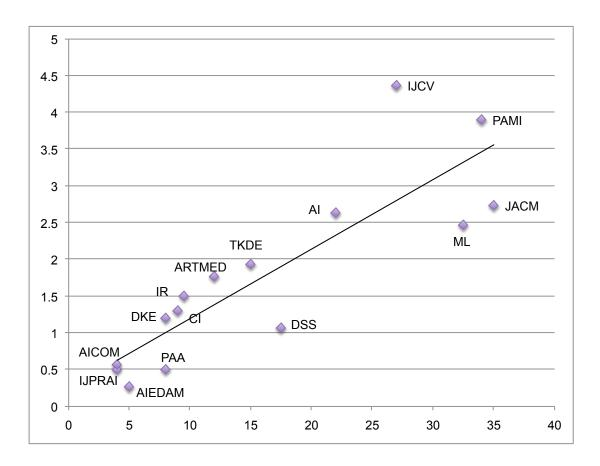


Fig. 3. A scatter plot showing the correlation between the Google Scholar Impact Factor (on the x-axis) and the ISI Impact Factor (on the y-axis).

The strength of the correlation between ISI and GS impact factors bodes well for our study. It suggests that our GS impact factor is capturing the essence of ISI impact, which is of course the gold-standard for journal ranking. The benefit of our GS impact factor, however, is that it can be used to evaluate both conferences and journals, based

on Google Scholar data, in order to systematically compare journal and conference paper impact.

4 Comparison of Journal and Conference Citations

In the previous section we proposed a straightforward metric for assessing the impact of scientific publications based an aggregate citation count using Google Scholar citation data. We validated this GS impact factor by demonstrating a strong correlation between this metric and the more standard ISI impact factor, across a validation-set of journals. In this section we describe the GS results over the larger set of conferences and journals, which form the basis of our more comprehensive analysis.

As mentioned previously we have divided our validation-set of journals into three basic classes, A*, A, and B, according to their ISI impact factor. Having computed the GS impact factors for these journals we can now place them on a continuum, as shown in Figure 4. Figure 4 also shows the positions of the 15 test conference series on this same continuum as the basis of a more direct comparison between journals and conferences.

Overall the results clearly show that many of the conferences under evaluation perform well compared to the benchmark journals. Clearly the A* journals stand out in their ability to attract citations and we note how the leading journals such as the Journal of the ACM, Pattern Analysis and Machine Intelligence, and Machine Learning succeed in obtaining GS impact factors above 30. That being said, it is interesting to note how well many of the conferences perform, particularly in relation to the category A journals. Top of the conference ranking is AAAI, with a GS impact factor of 20 placing it in the lower reaches of the A* journals so that it compares favourably with the Journal of Artificial Intelligence. The category A journals correspond to GS impact factors from 8 to 19, which accommodate a wide range of computer science conferences, from the International Joint Conference on Artificial Intelligence (IJCAI) and the International Conference on Adaptive Hypermedia and Adaptive Web-based Systems (AH), with GS impact factors of 17, down to the European Conference on Case-Based Reasoning (ECCBR) and the Text Retrieval Conference (TREC), which achieve GS impact factors of 8.

5 Conference Impact and Rejection Rates

One commonly held view is that conference rejection rates serve as a useful proxy for future impact. Indeed rejection rates are sometimes accepted for this purpose in various research assessment exercises, including academic promotions. It is useful then to consider the relationship between conference rejection rates and expected citation count, based on our GS impact factor, to see whether this view holds up. Figure 5 presents these data as a scatter plot of GS impact factor against conference rejection rates for 23 individual conferences across the 15 conference series under evaluation. Note that

	Journals	GS	Conferences
	JACM	35	
	PAMI	-	
	ML	-	
		-	
S		-	
A* Journals		30	
ž		-	
Š		-	
ď	IJCV	-	
		-	
		25	
		-	
		-	
	AI	-	
		-	
		20	AAAI
		-	
	DSS	-	
		-	AH, IJCAI
		-	
als	TKDE	15	
Ę		-	ICML, ECCV
A Journals		-	UAI
4	ARTMED	-	NIPS
		-	
	IR	10	
	CI, INFFUS, PE	-	COLING,
	DKE, PAA	-	ECCBR, TREC
		-	ECAI, ECML
s,		-	ICCBR
le l	AIEDAM	5	GECCO
B Journals	AICOM, IJPRAI	-	
윽		-	ICANN
8		-	
		-	
		0	

 $\textbf{Fig. 4.} \ \ \textbf{This diagram presents a unified picture of CS journals and conferences ranked according to our Google Scholar impact factor.}$

the data points in Figure 5 reflect a subset of the full set of conferences, namely those conferences for which reliable rejection rates could be obtained⁵.

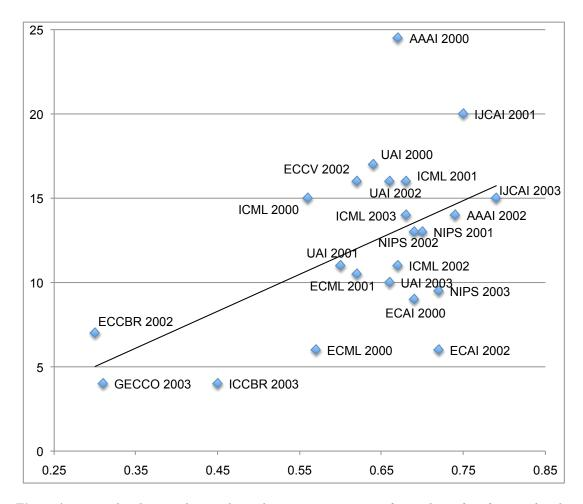


Fig. 5. A scatter plot showing the correlation between rejection rates for a subset of conferences (on the x-axis) and GS impact factors versus (on the y-axis), where reliable rejection rates were available.

While the results indicate that there is some correlation between GS impact factor and rejection rates the Pearson correlation score of 0.54 is not very convincing and reflects the considerable variation that exists when it comes to the relationship between conference rejection rates and the ability of conferences to attract citations. There are conferences with similar rejection rates but which achieve very different GS impact factors. Equally, there are conferences with very different rejection rates which achieve very similar GS impact factors. For instance, AAAI achieves a GS impact factor of 20 with

⁵ Further information on the sources of these rejection rates are available on the living dataset website for this research at http://lorcancoyle.org/research/citationanalysis

a rejection rate of about 65-75%. By comparison, its European sister conference, ECAI, is just as selective but achieves a median GS impact factor of only 7 (as shown in Table 3). As another example, the 2002 European Conference on Case-Based Reasoning (ECCBR) had a rejection rate of approximately 0.33 and a GS impact factor of 7, achieving a citation rate that is better that conferences such as ECML 2000 and ECAI 2002, which have twice its rejection rate.

		AI	ECAI		
Year	GS	RR	GS	RR	
2000		67%	-	69%	
2002	14	75%	6	72%	
Overall	20		7		

Table 3. GS impact factors of AAAI versus ECAI in 2000 and 2002 with corresponding rejection rates (RR). (AAAI and ECAI are both held every two years.)

It is interesting to note the apparent bias that exists between well cited U.S. conferences and their similarly selective, though less well cited European counterparts. The AAAI-ECAI example above is a case in point. Both conferences target the same research area and attract their submissions from a similar community of researchers in a way that is equally selective. And yet the US-centric AAAI enjoys an expected citation count (computed from the product of the median citation count and the rejection rate of the conference) that is more than twice that of ECAI; see also Table 3.

This regional bias is also evident in another pair of related conferences, namely ICML and ECML; see Table 4. Once again, the more US-centric ICML conference series is capable of attracting far more citations that a similarly selective Euro-centric ECML conference series. ICML has an expected citation count that is twice that of ECML.

	ICML		ECML		
Year		RR		RR	
2000		56%		57%	
2001	16	68%	10.5	62%	
2002	11	67%	-	63%	
2003	14	68%	9	78%	
Overall	14		7		

Table 4. GS impact factors of ICML versus ECML for the years 2000 and 2003 inclusively with corresponding rejection rates (RR).

To test the correlation between GS impact factor and rejection rate further we examined the data available for three conference series which took place in each of the four years covered by our study; UAI, ICML, and ECML are the only conferences that occurred and had published rejection rates available in every year of our study. Table

5 shows the GS impact factors and rejection rates for each year in the study. What is interesting here is that there is no significant correlation between rejection rate and GS impact factor. The Pearson score for UAI is only 0.27, for ICML it is -0.24 and for ECML it is 0.42. This suggests that, at least for these conferences, the yearly changes in rejection rates have little bearing on the expected citation count.

I		-		ICML		ECML	
	Year						
	2000						
	2001						62%
	2002	16	66%	11	67%	6	63%
	2003	10	66%	14	68%	9	78%

Table 5. Median GS impact factors for UAI, ICML and ECML from 2000 and 2003 with corresponding rejection rates (RR).

In summary then, these results highlight that any assumed relationship between conference rejection rates and the ability of conferences to attract citations is at best weak and in reality other factors must play a more critical role when it comes to influencing future citations.

6 Conclusions

Evaluating research output is a complex, challenging, and contentious issue. Funding agencies argue the need for comprehensive research evaluation metrics so that they may objectively assess the return on their research investment, and increasingly, academic institutions are relying on similar metrics when it comes to guiding academic promotions. When it comes to publication output there is general consensus about the importance of citations as an important factor when it comes to evaluating research papers and a number of well-defined objective metrics are commonly used. For example, the ISI maintains comprehensive records of the citations attracted by leading academic journals, providing the raw materials for tried and tested metrics such as impact factor. Unfortunately not all disciplines are equally well served by such approaches, especially given their bias towards journal papers. In this paper, for example, we have highlighted how computer science research has traditionally placed a greater emphasis on conference publications and how, as a result, computer science researchers can suffer when it comes to ISI-based research assessment. Simply put, conference papers are generally excluded from such evaluation exercises.

In this paper we have examined the issue of publication quality from a computer science/engineering perspective. Our main focus has been to justify the common publication practices in these disciplines by demonstrating how leading computer science/engineering conferences can attract significant numbers of citations that are in-line with leading journals. We do this by performing a citation analysis on almost 9,000 conference and journal

papers, drawing on citation data from Google Scholar, and aligning these citations with ISI journal rankings. The results highlight a number of important points:

- 1. There is a strong correlation between the citation impact factors computed from the Google Scholar data and comparable data from the ISI index, thus validating the use of our new GS impact factor as an alternative citation-based evaluation metric that is applicable to both journals and conferences.
- 2. The conferences surveyed in this analysis perform well in comparison to the journals. A significant number of conferences achieve median citation rates that are comparable with category A (ISI) journals for example.
- 3. The long-held view that conference rejection rates are a good proxy for conference quality did not hold up to scrutiny as we found a low coefficient of correlation between the rejection rate of a conference and its GS impact factor.
- 4. There is evidence of a strong regional bias between similar conferences, with U.S.-centric conferences attracting much greater numbers of citations that their non-U.S. counterparts.

Ultimately we hope that this work will serve to shed some light on the contentious issue of publication best-practice within the computing sciences. The strongly held view (by computer scientists) that conference publications are an important and valuable publication target is supported by the results of this study, as evidenced by the high citation rates enjoyed by many computer science conferences compared to well-respected journals. The results do not, however, lend support to the argument that conference rejection rates serve as a reliable proxy for quality.

Obviously this study is but a starting point. It needs to be extended before the argument supporting conference publications can be reliably applied across other sub-disciplines within computer science, and we hope that the methodology adopted here will be readily reused by others, so that computer science researchers can justify their publication practices in multi-disciplinary research assessment exercises going forward.

References

- Long, P.M., Lee, T.K., Jaffar, J.: Benchmarking research performance in department of computer science, school of computing, national university of singapore. available online at: http://www.comp. nus.edu.sg/~tankl/bench.html (accessed 20th September 2008) (1999)
- 2. Butler, L.: ICT assessment: Moving beyond journal outputs. Scientometrics 74(1) (2008) 39–55
- 3. Patterson, D., Snyder, L., Ullman, J.: Best Practices Memo, Evaluating Computer Scientists and Engineers For Promotion and Tenure, August 1999. Computing Research News (1999)
- 4. Garfield, E.: Citation Indexes for Science. Science 122(3159) (1955) 108–111
- 5. Cole, J., Cole, S.: Measuring the quality of sociological research: problems in the use of the Science Citation Index. American Sociologist **6**(1) (1971) 23–29
- MacRoberts, M., MacRoberts, B.: Problems of citation analysis. Scientometrics 36(3) (1996) 435– 444
- 7. Seglen, P.: Why the impact factor of journals should not be used for evaluating research. BMJ **314**(7079) (1997) 498–502
- 8. Cronin, B.: Bibliometrics and beyond: some thoughts on web-based citation analysis. Journal of Information Science **27**(1) (2001) 1

- 9. Garfield, E.: How can impact factors be improved. British Medical Journal 313(7054) (1996) 411–413
- 10. Minsky, M.: A framework for representing knowledge. Technical report, Massachusetts Institute of Technology, Cambridge, MA, USA (1974)
- 11. Ley, M., Reuther, P.: Maintaining an online bibliographical database: The problem of data quality. In Ritschard, G., Djeraba, C., eds.: Extraction et gestion des connaissances (EGC'2006), Actes des sixièmes journées Extraction et Gestion des Connaissances, Lille, France, 17-20 janvier 2006, 2 Volumes. Volume RNTI-E-6 of Revue des Nouvelles Technologies de l'Information., Cépaduès-Éditions (2006) 5-10